




# Youth as Researchers Workbook

### (1) Deciding on a Research Topic

#### **Instructions:**

Fill out the bubbles by answering the questions that are asked in the manual. The first step is brainstorming different ideas with your group. Once you have worked through the steps and looked at the examples your group should have come up with a 'big idea' for your research.


Step 1: Choose an idea



### **Brainstorming Ideas**

- 1. ...
- 2. ...
- 3. ...
- 4. ...

**Step 2: Narrow the topic by asking questions** 



What's our 'Big Idea'

# (2) Finding Out About the Topic

### **Instructions:**

Cut out these index cards and use them to keep track of all your research sources.

Type of Source:			
Author's Name:			
Year of Publication:			
<u>Title:</u>			
Brief Summary:			
Key Pages:			
Type of Source:			
Author's Name:			
Year of Publication:			
<u>Title:</u>			
Brief Summary:			
Key Pages:			

Type of Source:				
Author's Name:				
Year of Publication:				
<u>Title:</u>				
Brief Summary:				
Key Pages:				
Type of Source:				
Author's Name:				
Year of Publication:				
<u>Title:</u>				
Brief Summary:				
Key Pages:				
Type of Source:				
Author's Name:				
Year of Publication:				
<u>Title:</u>				
Brief Summary:				
Key Pages:				

### (3) Plan for Change

#### **Instructions:**

Answer the three questions about your topic to consider how your project could influence policy and practice. Then think of different ways that your research project could be developed into an action project.

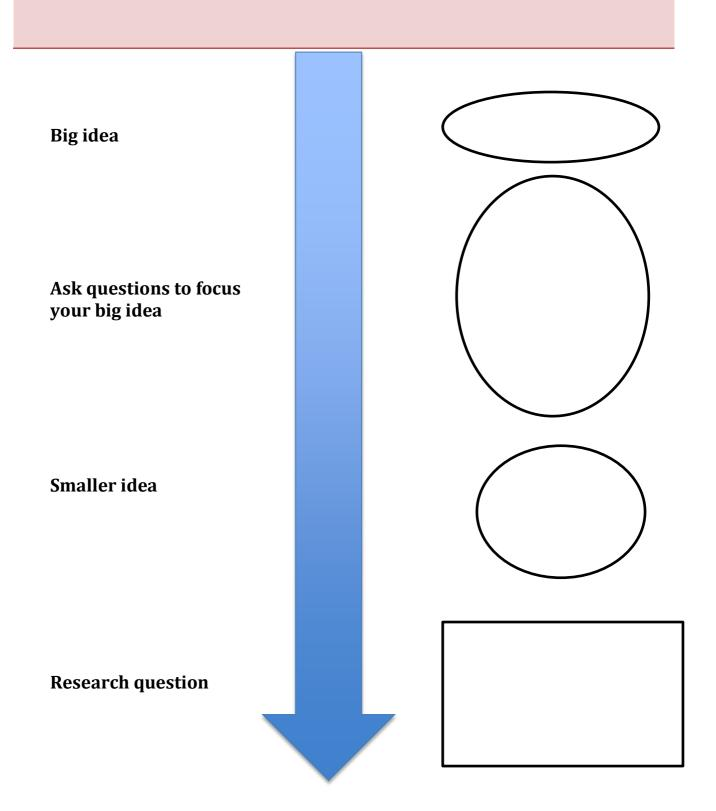
What do you want to change and why?
Do you want to influence change in policy, practice or both?

How could your research project develop into an action project to influence <i>Policy?</i>
How could your research project develop into an action project to influence <b>Practice?</b>

### (4) Writing a Research Question

#### **Instructions:**

Fill out the diagram using the example in the manual. This will help you to narrow the focus of your project and come up with a research question.



A	fter reading our research project, the reader should know:

# (5) Research Design

### **Instructions:**

Fill out each table by providing examples of your research methods that fall within these categories.

Primary	Secondary

Quantitative	Qualitative

### Our research will involve:

1) \_\_\_\_\_

2) \_\_\_\_\_

3) \_\_\_\_\_

4) \_\_\_\_\_

5) \_\_\_\_\_

# (6) Research Ethics

#### **Instructions:**

List the ethical considerations for your research, taking note of the ethical framework in the manual.

### The ethical considerations for our project are:

1)	 	 
2)		
3)		
3)	 	
4)	 	 
5)		

# (7) Report your Research Findings:

#### <u>Instructions</u>

Write up your research findings. Make sure to include the following:

- Aim / Research question
- Introduction
- Methods
- Results/Findings
- Conclusions
- Recommendations

# (8) Dissemination

### <u>Instructions</u>

Answer the questions below and use this as a basis for drawing up a 'dissemination plan'.

What is t	the main message of my research?
Who wil	l I 'target' with my research?
How wil	I I get my message out there?